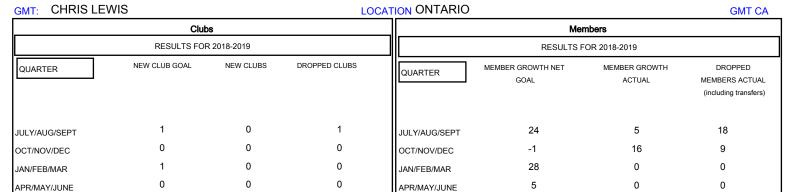
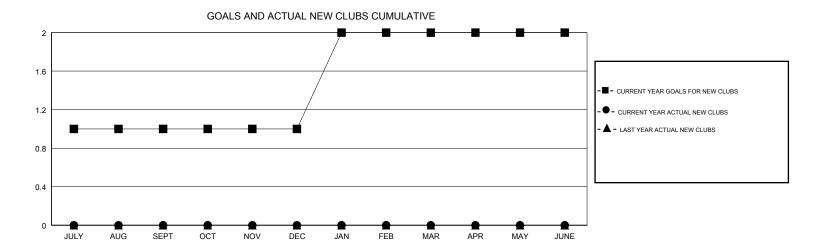


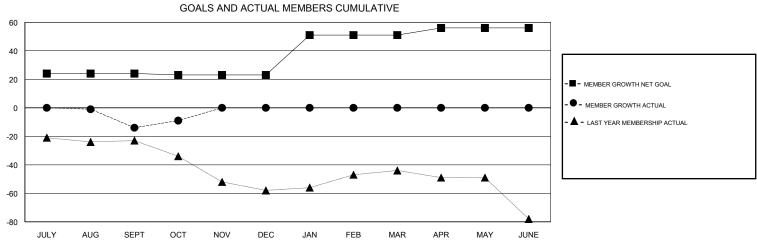
MONTHLY MEMBERSHIP PROGRESS REPORT

District A 1

Results as of: 10/31/2018







DROPPED CLUBS: 1 DROPPED MEMBERS		11 CLUBS OF 41 ADDED 1 OR MORE NEW MEMBERS	GENDER DISTRIBUTION MALE 942 (78.76%) FEMALE 254 (21.24%) Women Percentage Fiscal Year Goal: 2%	
DECEASED	6	CLICK HERE FOR CUMULATIVE MEMBERSHIP DATA	TOTAL FAMILY UNIT MEMBERS	195
CLUB CANCELLED	0			
OTHER	21		FAMILY MEMBERS PAYING HALF DUES	98
TOTAL	27		1	